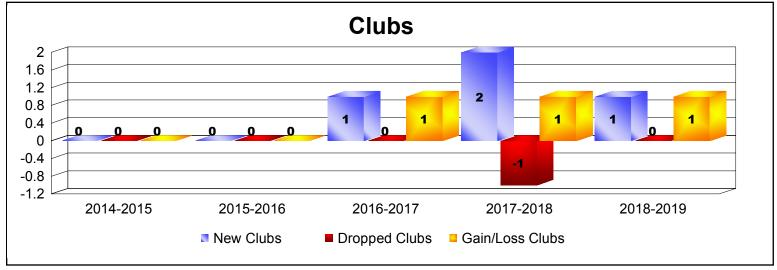
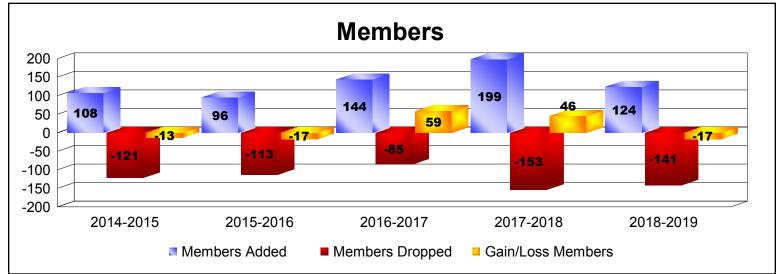
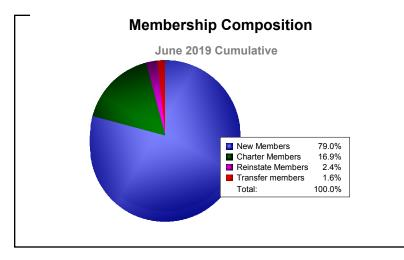
District 20 S

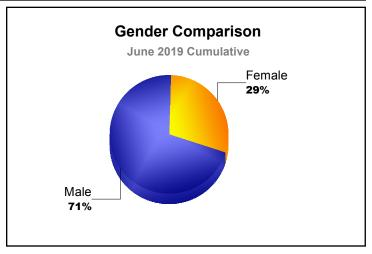
As of June 2019 Cumulative

Year	New Clubs	Dropped Clubs	Gain/ Loss Clubs	New Members	Charter Members	Reinstate Members	Transfer Members	Total Member Added	Total Members Dropped	Gain/ Loss Members
2014-2015	0	0	0	100	1	6	1	108	-121	-13
2015-2016	0	0	0	89	0	4	3	96	-113	-17
2016-2017	1	0	1	122	20	1	1	144	-85	59
2017-2018	2	-1	1	132	56	3	8	199	-153	46
2018-2019	1	0	1	98	21	3	2	124	-141	-17
Average	1	0	1	108	20	3	3	134	-123	12









MBR0065 Page 1 of 1 10/3/2019 3:07:03PM